

## OptiBean x 13/23 TS

A strong espresso, the perfect cappuccino, a delicious lungo – whatever you prefer to drink; true flavour is in the smallest details. Only when the conditions are exactly right, you'll get the coffee that really suits you. That's exactly what we offer with the latest edition in our award winning OptiBean series. Its core has been completely redesigned to bring you precision in taste. Cup, after cup, after cup.

## **BENEFITS**












## X-press BREWER

- + Swiss made X-press brewer: 6 20 gr / 25 350 ml
- + Adjustable tamping pressure (7 levels)
- + Brew two cups at once in one cyclus
- + TWO in ONE; espresso and fresh brew coffee
- + Easy to clean











|  | Bean       |        | Instant Canister |         |         |         |
|--|------------|--------|------------------|---------|---------|---------|
|  |            | hopper | 0.9 ltr          | 1.4 ltr | 1.6 ltr | 3.8 ltr |
|  | OB X 23 TS | 2      | 2                | 1       | -       | -       |
|  |            |        |                  |         |         |         |

## **TOUCHSCREEN**

- + Easy to operate through intuitive user interface
- + Simple swipe between pages
- + 24 easily programmable beverages
- + Follow the brewing process onscreen
- + Easy user support with animation





## **MIXER SYSTEM**

Adjustable mixer speed (rpm) for an excellent topping

## **OPTIONS**





- + Coloured front in black
- + Side panels in black
- + Compatible with many payment systems
- + Prepared for telemetry
- + Cup detection
- + Hot and cold from one machine (cooling unit in base cabinet)

## **ACCESSORIES**





- + Base cabinet (with or without cooling unit)
- + Bean hopper enlargement set
- + Enlargement set ingredients
- Stand-alone set with pump and water tank
- Water filter to reduce maintenance
- + Thermos jug 1.5 or 2 ltr
- Coffee tag for bean hopper
- Drip tray with deco edge



# ptiBean x 13/23 TS

- Recommonded daily output: up to 250 breverages
- X-press brewer
- Double outlet for the real espresso experience
- Inviting and user-friendly interface
- Ceramic coffee grinder mechanism (Ditting®)
- One are two canister for fresh coffee beans
- Available with 3 instant canisters
- Separate taps for coffee and hot water
- Water temperature control
- Strength control (also for milk and sugar)
- Adjustable OptiLight LED lighting
- Intelligent Energy Saving Mode
- Cleaning program (access on control panel)
- Usage counter
- Insulated stainless steel boiler
- Suitable for cups and thermos jugs
- Energy label A+

## **TECHNICAL SPECIFICATIONS**

- Brewing time per cup (120 ml): 25-30 sec
- + Hourly capacity: 120 ml coffee: 80 cups (single brew), 160 cups (double brew)
- Capacity boiler: 1.1 ltr (1.800 W)
- Display: 7" touchscreen
- Adjustable cup tray: 60 115 mm
- Max. tap height: 260 mm
- Rotary pump: 10 bar
- Ultra quick grinder, noise level < 70 dB
- Power supply: 220-240 V / 50-60 Hz / 1.950 W
- Water connection: 3/4"
- Waste canister volume: 2.7 kg (± 385 pucks 7 gr cups)

### AT EASE ANYWHERE

- Office
- Exhibition centre

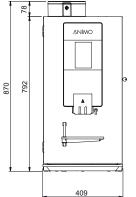
- Hotel
- + Breakfast room + Airport
- Restaurant
- Gas station
- School
- Supermarket +
- Kiosk + Athletic club
- Theatre

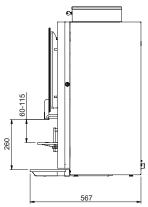
- Hospital
- + ... and many more.

Curious how OptiBean will look in your location? Scan the QR code and use the AR feature for a virtual image.



## FRONT VIEW SIDE VIEW RIGHT **BACKSIDE** All dimensions in millimeters







## **CAPACITY CANISTERS**

|                | Bean hopper                                     |                              |                              | Extension 1                                     | Extension 2                                     |
|----------------|---|------------------------------|------------------------------|---|---|
| Coffee beans   | ± 2200 gr / 295 cups<br>2x ± 1000 gr / 270 cups | -                            |                              | ± 3200 gr / 425 cups<br>2x ± 1400 gr / 375 cups | ± 4200 gr / 550 cups<br>2x ± 1800 gr / 475 cups |
|                |   | Standard<br>Canister 0.9 ltr | Standard<br>Canister 1.4 ltr | Enlargement set<br>Canister 1.8 ltr             | Enlargement set<br>Canister 3.2 ltr             |
| Topping        |   |                              | ± 650 gr / 93 cups           |   | ± 1350 gr / 200 cups                            |
| Chocolate      | -   | ± 650 gr / 40 cups           |                              | ± 1300 gr / 80 cups                             |   |
| Sugar          |   | ± 750 gr / 250 cups          |                              | ± 1500 gr / 500 cups                            |   |
| Instant coffee | -   | ± 200 gr / 100 cups          |                              | ± 400 gr / 200 cups                             |   |
| Chai latte     |   | ± 650 gr / 40 cups           |                              | ± 1300 gr / 80 cups                             |   |

<sup>+</sup> The canisters can be enlarged easily to increasy capacity

## **DRINK OPTIONS**

Drink options depend on the ingredients that you select for each canister. Adjustable controls make it easy to change the options.

| DRINK OPTIONS            | X 13/23 TS |  |  |
|--------------------------|------------|--|--|
| Coffee (jugs)            | ✓          |  |  |
| Coffee with milk         | ✓          |  |  |
| Coffee with sugar        | ✓          |  |  |
| Coffee with milk & sugar | ✓          |  |  |
| Espresso 🕞               | ✓          |  |  |
| Cappuccino 🕠             | ✓          |  |  |
| Latte Macchiato          | ✓          |  |  |
| Coffee choc              | ✓          |  |  |
| Chocolate 🕞              | ✓          |  |  |
| Wiener Melange           | ✓          |  |  |
| Hot water                | ✓          |  |  |
| Espresso choc            | ✓          |  |  |
| Decaf                    | <b>⊙</b>   |  |  |
| Tea                      | •          |  |  |
| Hot milk                 | <b>⊙</b>   |  |  |
| Chocolate with milk 🗅    | •          |  |  |
| Double espresso          | •          |  |  |
| Cold water               | •          |  |  |

- ✓ Standard configuration from factory
- Adjustable selections (depending on the chosen ingredients)
- ♦ Possible with cooling unit in base cabinet